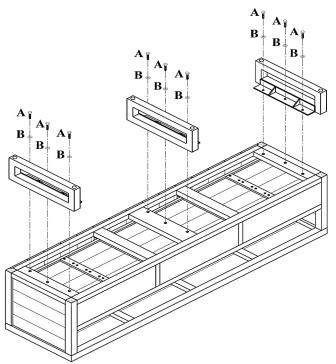


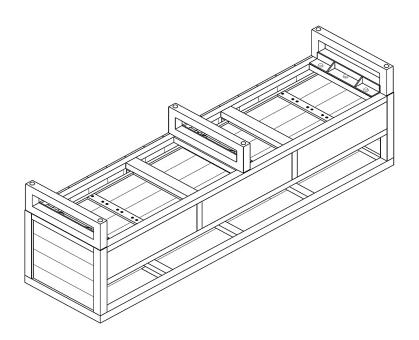
ASSEMBLY INSTRUCTION WFA033 - T.V. CABINET

Assembly requires two adults.

Lay all parts on a blanket to prevent scratching. Carefully lift each part



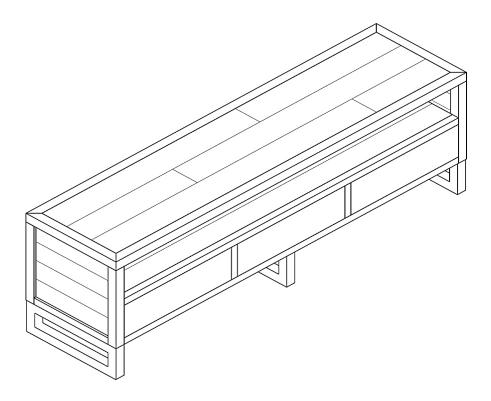
- STEP 1 Attach the legs using bolt (A) and washer (B).
- STEP 2 Tightening all bolts by using ring spanner (C), do not use power tool.



HARDWARE			QUANTITY
Α	BOLT Ф 10 x 20		9
В	WASHER Φ 11 x 20 x 1.8		9
С	RING SPANNER K17 x 25 x 135		1



ASSEMBLY INSTRUCTION WFA033 - T.V. CABINET



STEP 3 Carefully turn the table over on to its feet, and fully tighten all bolts.